



Travel Preparations and Reminders

WEEKLY UPDATE - Nov. 21

As the end of the semester approaches, we are writing to make sure you are preparing

for any upcoming travel, and if so, you feel confident about what you need for departing

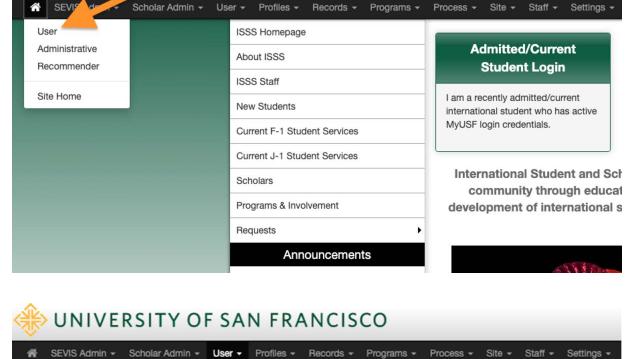
and re-entering the U.S. We recommend that all students review the ISSS travel web page, which details required documents for travel. In this newsletter, we want to clarify the process by which students can request travel signatures. Please note that at the end of the semester, we will send another email with more detailed travel information. As always, please **email our office** with any questions or concerns. **How to Request a Travel Signature**

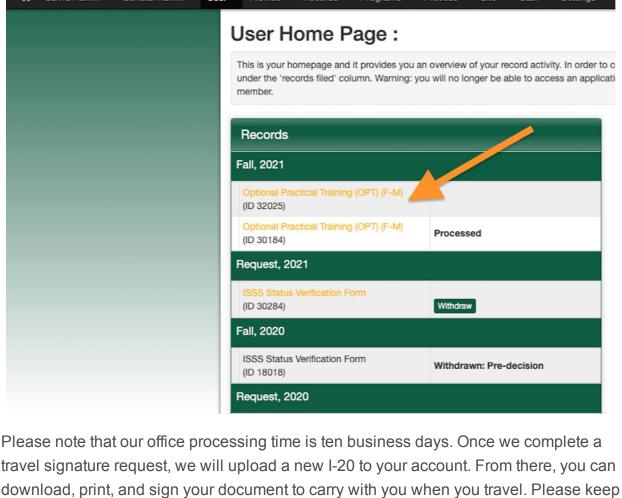
All international students leaving the U.S. need to be in possession of a valid I-20/DS-

2019 with a current travel signature in order to re-enter the US. If you do not currently have a valid travel signature or your travel signature will expire before you plan to re-

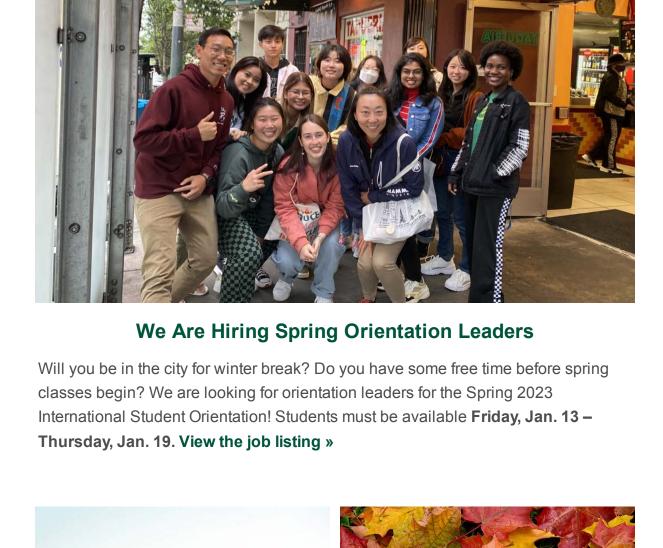
enter the U.S., you can request a new one from our office by submitting a request via MyISSS. Before you request a new travel signature, be sure to log into your MyISSS account and view your most recent I-20. Please note that travel signatures are valid for one year from issuance (six months for students on OPT). If you already have an I-20 with a valid

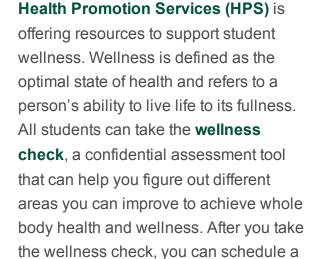
travel signature in your MyISSS account, you can return to your record, download, print, and sign this document. See the screenshots below to navigate to your previous records and accompanying documents and read the MyISSS Student Handbook for additional information related to navigating the student portal. UNIVERSITY OF SAN FRANCISCO





the processing timeline in mind as you plan for your upcoming travel.





wellness coaching appointment. **Learn**

more »

Wellness Checks

ISSS OFFICE RESOURCES submission.



Office Early Closure

Requesting a Document from ISSS? If you are requesting an immigration document or letter from our office, remember that we request ten business days to process requests. Make sure you plan accordingly so you have enough time to receive your document before you need it. All ISSS requests should be submitted through the MyISSS student portal (select the home icon, site home, and then requests on the left-hand menu). You can view our MyISSS Student Handbook for assistance with your

Appointments can be made online. Please visit the ISSS website to schedule an appointment. Appointments are still booked in 15-minute increments. To schedule a workshop, select

Adviser Appointments and Workshops

before applying for OPT. Connect with ISSS through Facebook »

workshops from the first menu option in our scheduler. Students must complete an OPT workshop

Join the conversation **#USFCA**

UNIVERSITY OF SAN FRANCISCO International Student and Scholar Services



DIRECTIONS CONTACT US

CHANGE THE WORLD FROM HERE

San Francisco, CA | 974117 US If you wish to be removed from the Center for Global Education mailing list, click here.

University of San Francisco

2130 Fulton Street

View this email online.

This email was sent to . To continue receiving our emails, add us to your address book.